

viola and viola TD BAUR VLF tester and diagnostics device



The new cable condition evaluation generation

- Cable testing and dissipation factor diagnostics in one device
- High performance and compact
- Easy and quick test setup
- Automatic testing and diagnostic sequences

The portable BAUR viola and viola TD devices are used for

- testing medium-voltage cables and electrical equipment (generators, transformers and switchgear)
- cable sheath testing
 - cable diagnostics (viola TD):
 - Dissipation factor measurement and Monitored Withstand Test with $\mbox{tan}\,\delta$
 - Partial discharge measurement*
 - Full Monitored Withstand Test with tan δ and partial discharge measurement*

The **VLF testing** makes it possible to locate insulation faults in plastic- and paper-insulated mass-impregnated cables in the shortest of testing times without impairing the quality of the surrounding insulating material.

The **dissipation factor diagnostics** with 0.1 Hz VLF truesinus® provides differentiated information on the ageing condition of paper-insulated mass-impregnated and PE/XLPE cables. In the case of PE/XLPE cables, the dissipation factor measurement is capable of differentiating between new, slightly or severely "water tree"-damaged cables. This makes it possible to prioritise the need to replace cables.

The **Monitored Withstand Test with tan** δ combines the cable testing and dissipation factor measurement, allowing an accurate and comprehensive assessment of the cable condition. In addition, there is minimum load on the cable due to the optimised test duration.

NEW:

- VLF truesinus[®] voltage up to 44 kV_{rms} / 62 kV_{peak}
- Cable testing/MWT with tan δ of medium voltage cables up to 35 kV acc. to IEEE 400.2-2013

Features

- Max. Test voltage 44 kV_{rms} / 62 kV_{peak}
- Voltage shapes: VLF truesinus[®], VLF rectangular wave voltage and DC voltage
- VLF truesinus[®] test technology enables load-independent, reproducible sinusoidal high voltage
- Cable testing according to: DIN VDE 0276-620/621 (CENELEC HD 620/621), IEEE 400-2012, IEEE 400.2-2013, IEC 60060-3
- Cable sheath testing according to IEC 60502/ IEC 60229
- Voltage withstand test on electrical equipment according to IEEE 433

viola TD

- Dissipation factor testing of electrical equipment and medium-voltage cables up to 35 kV
- Highly precise dissipation factor measurement with precision of 1×10^{-4}
- Detection of leakage currents using VSE box (option)
- Better overview of the cable condition thanks to Full Monitored Withstand Test (Full MWT) in combination with PD-TaD 62

See page 2 for available methods and combinations of methods

 Fully automated and individually programmable diagnostic sequences incl. evaluation

General Information

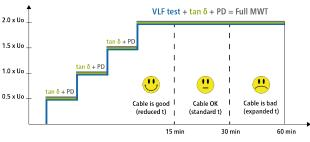
- Data transfer via USB interface
- Management of test and measurement data with Excel-based Diagnostic Reporter application
- Automatic discharge unit
- Optionally expandable
 - viola: to a PD diagnostics system
 - viola TD: to a PD and full MWT diagnostics system

^{*} in combination with the BAUR PD-TaD 62 PD diagnostics system.



Full Monitored Withstand Test true SINUS Combination of methods for more significant information

With the BAUR viola TD VLF tester and diagnostics device and in
combination with the PD-TaD 62 PD portable diagnostics system,
you can measure dielectric losses and test the cable route for partial2.0 × Uodischarges during the VLF cable testing. This combination of methods is
called **Full MWT** and provides significantly more information than the
cable test alone. While the cable test shows whether the cable system
can withstand a load over a specified test duration, the dissipation
factor measurement enables an evaluation of the condition of the1.5 × Uo



cable insulation. Moreover, a partial discharge measurement shows and locates the PD faults precisely. The highlight of MWT is the condition-based test duration: Provided it is permitted, the test duration can be shortened, which in turn lowers costs. This way, the cable is only exposed to the increased test voltage for the required duration.

VLF truesinus® - A voltage shape for all methods and method combinations

VLF truesinus[®] is the only voltage shape that enables both the reliable voltage tests as well as precise dissipation factor and partial discharge measurements. Unlike other voltage shapes, the VLF truesinus[®] voltage is load-independent, symmetrical and continuous. This is a prerequisite for high precision as well as reproducibility and comparability of measurement results.

Available methods and combinations of methods

Method	Significance and benefits	BAUR equipment
VLF testing	 Easy voltage test (Verdict: Pass / Fail) 	viola
tan δ measurement = Evaluation of the dielectric condition of the insulation, indication of PD		viola TD
PD test	 Diagnostics of local weak points and their location 	viola & PD-TaD 62
Simultaneous tan δ and PD measurement	 Combination of statements of a tan δ measurement and PD measurement viola TD & P Shorter test duration with simultaneous tan δ and PD measurement Better detection of hidden faults (e.g. moist joints) through conditioning of weak points and simultaneous monitoring of tan δ values and PD activities 	
MWT with tan δ	 Evaluation of the dielectric condition of the insulation, indication of PD Intelligent withstand voltage test Shorter test duration for cables in good condition 	viola TD & PD-TaD 62
VLF cable testing with parallel PD test	 Localisation of faults in the cable insulation Intelligent withstand voltage test 	viola & PD-TaD 62
Full MWT (VLF cable testing with parallel dissipation factor and partial discharge testing)	 Evaluation of the dielectric condition of the insulation, indication of PD Localisation of faults in the cable insulation Intelligent withstand voltage test with shorter test duration for cables in good condition Shorter test duration with simultaneous tan δ and PD measurement Better detection of hidden faults (e.g. moist joints) through conditioning of weak points and simultaneous monitoring of tan δ values and PD activities 	viola TD & PD-TaD 62




Technical data

currents

Output voltage	
Frequency range	0.01 – 0.1 Hz
VI F truesinus®	$1 - 44 \text{ kV}_{\text{rms}} (62 \text{ kV}_{\text{peak}})$
VLF square wave voltage	1 – 60 kV
DC voltage	±1 – 60 kV
Resolution	0.1 kV
Accuracy	1 %
Load range (VLF testing)	1 nF – 10 μF
	1 π – 10 μι
Output current	0.70.4
Measurement range	0 – 70 mA
Resolution	1 μΑ
Accuracy	1%
Max. capacitive load	0.85 μ F at 0.1 Hz, 44 kV _{rms} / 62 kV _{peak}
	2.7 μ F at 0.03 Hz, 44 kV _{rms} / 62 kV _{peak}
	7.7 μF at 0.01 Hz, 44 kV $_{\text{rms}}$ / 62 kV $_{\text{peak}}$
Dissipation factor measu	
VLF truesinus®	1 – 44 kV _{rms}
Load range	10 nF – 10 μF
Resolution	1 x 10 ⁻⁶
Accuracy	1 x 10 ⁻⁴
Measurement range	1 x 10 ⁻⁴ – 21,000 x 10 ⁻³
tan d measuring frequency	0.1 Hz
Automatic detection and compensation of leakage	With VSE box (optional)

Diagnostic Reporter				
Used to process and evaluate test and measurement logs, based upon MS Excel, version from MS Excel 2007				
General				
Input voltage	100 – 260 V, 50/60 Hz			
Power consumption	Max. 1,400 VA			
Reverse voltage protected	up to 13 kV			
Degree of protection	IP24			
Data interface	USB 2.0			
Dimensions (W x H x D) excl. cable compartment				
HV part	505 x 503 x 405 mm			
Operating unit	505 x 433 x 405 mm			
Total (two-part)	505 x 854 x 405 mm			
Weight				
HV part	57 kg			
Operating unit	19 kg			
Ambient temperature (operational)	-10°C to +50°C			
Storage temperature	-20°C to +60°C			
Safety and EMC	CE-compliant in accordance with Low Voltage Directive (2014/35/EU), EMC Directive (2014/30/EU), EN 60068-2-ff Environmental testing			
User interface available in 13 languages	Czech, Chinese (CN), Chinese (TW), Dutch, English, French, German, Italian, Korean, Polish, Portuguese, Russian, Spanish			





viola standard delivery

- BAUR viola VLF tester, incl.
 - HV connection cable 10 m (fixed)
 - GDR 80-272 discharge and earth rod
 - Earth cable, 3 m, with earth terminal
 - Mains supply cord, 2.5 m
 - G clamp, 45 mm
 - Diagnostic Reporter and video tutorial on USB drive
 - User manual,
 - Pocket guide

Options

- PD-TaD 62 portable PD diagnostics system
- GDR 80-272 discharge and earth rod
- External emergency stop unit with signal lamps, 25 m or 50 m cable length
- Transport trolley

viola TD standard delivery

- BAUR viola TD VLF tester and diagnostics device, incl.
 - HV connection cable 10 m (fixed)
 - BAUR tan delta kit
 - GDR 80-272 discharge and earth rod
 - Earth cable, 3 m, with earth terminal
 - Mains supply cord, 2.5 m
 - G clamp, 45 mm
 - Diagnostic Reporter and video tutorial on USB drive
 - User manual
 - Pocket guide

Options

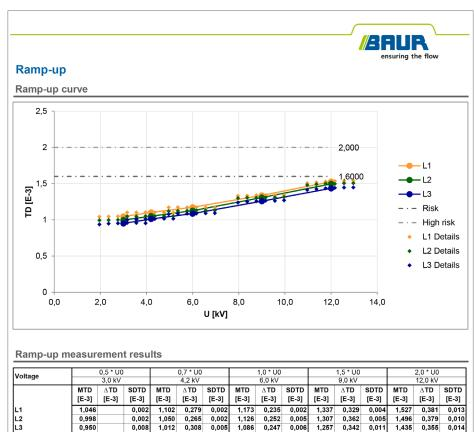
- VSE connection set (for the detection and compensation of leakage currents)
- PD-TaD 62 portable PD diagnostics system
- GDR 80-272 discharge and earth rod
- External emergency stop unit with signal lamps, 25 m or 50 m cable length
- Transport trolley

0.011

0.355 0,014

Diagnostic Reporter – Sample log (extract)

0,008 1,012 0,308 0,005



1,086

0,006

1,257 0,342

